Technical Specification

Principles

scatter

Flow cytometry method

analysis

Impedance method for RBC and PLT counting

reagent for HGB test

Parameters

25 Reportable parameters:

WBC, RBC, HGB, HCT, MCV, MCH, MCHC, RDW-SD, RDW-CV, PLT, MPV, PCT, PDW, P-LCR, P-LCC, NEU% LYM%, MON%, EOS%, NEU#, LYM#, MON#, EOS#, BAS#

- 1 3D Scattergram
- 3 Histograms(WBC/BASO, RBC, PLT)

4 Research parameter:

ALY%, ALY#, LIC%, LIC#

Test Mode

- CBC mode, CBC+DIFF mode
- Venous whole blood, Capillary whole blood and prediluted

Throughput

60 tests/ hour

Performance

		///	
Parameter	Linearity Range	Carry Over	CV
WBC	0-300X10°/L	≤0.5%	≤2.0%
RBC	0-8X10 ¹² /L	≤0.5%	≤1.5%
HGB	0-250g/L	≤0.5%	≤1.5%
PLT	0-3000X10°/L	≤1.0%	≤4.0%

Sample Volume

CBC+DIFF mode : ≤20 µl CBC mode : ≤10 µl

Data Memory

Up to 100,000 results(including histogram, scarttergram, patient information)

Display

14 inch touch screen, resolution 1366*768

Interface

1 LAN port, 4 USB ports

Communication

Support HL7 protocal/LIS Internal RFID reader

Prinout

Support various external USB printer, printout formats user difinable

Size/Weight

L*W*H = 480*375*517(MM) Weight: 36kg

Power Requirement

a.c.100-240, 50/60Hz

Working Environment

- Temperature: 10-30° C
- Humidity: 20% 85%
- Air pressure: 70~106kPa
- Working latitude: ≤3500m.





Plot No.31 & 32, Sri Sai Building

Lakshmikanthammal Street, Rajiy Nagar, Vanagaram,

Chennai - 600077, Tamil Nadu, India.

Tel: +044-26793885 / 87 / Toll Free: 18001201713,

E-mail: info@matrixlabs.in/ Website: www.matrixlabs.in







"Touching Human Lives Through Innovation"



5-Part Diff Analyzer



Advantages

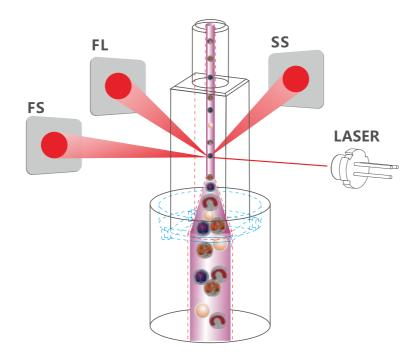
- Inbuilt PC
- Remote Desktop Support
- Support all Printers

Principle

Tri-angle laser scatter + flow cytometry + impedance method for WBC.


The 5 part differentiation of the white blood cell can be precisely done by collecting the optical signal when WBC pass thorugh the laser beam.

- The front small-angle optical signal can reflect the information of the cell size.
- The front large-angle optical signal can reflect the information of nucleus' structure and complexity.
- The side angle optical signal can reflect the information of granularity complexity.



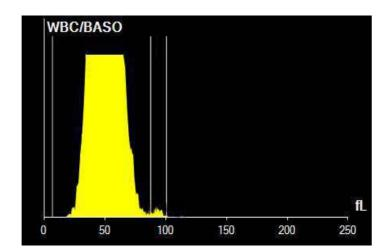
3D Scattergram

3D holographic scattergram display the accuratte 5 part differentiation of WBC



Dual methods for BASO measurement

The first innovative analyzer combined the optical method of BASO(BASO-O) and impedance method of BASO(BASO-I) together, it bring more reliable and stable measurement of BASO pathologic samples, and minimized the analysis failure.



Compact

Compact design with reagents on board, save the valuable bench space of small labs.





Premium large touch screen

14 inch touch screen with high resolution and sensitivity,can be operated by wearing gloves.



SMART-FLOW fluidic patent technology

The creative SMART-FLOW fluidic technology is a simple and efficient system, which makes H-5PD with good reliability and free of maintenance.



Accurate measurement for low value PLT

Advance Sweep-Flow technology guarantees low PLT samples counted precisely.



Low volume sample consumption

CBC+DIFF mode : ≤20 µl, CBC mode : ≤10 µl, ideal choice for pediatrics and geriatrics.



Low running cost

Only three reagents needed for the test, low reagent consumption for single test.



Easy to use

ONE touch to start the test, ONE click to remove error, ONE screen for most of the daily operation. Intelligent turn off power switch.